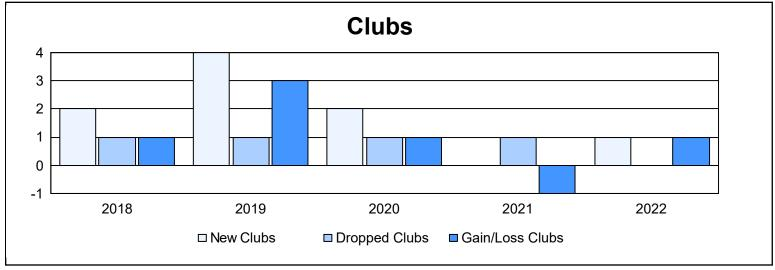
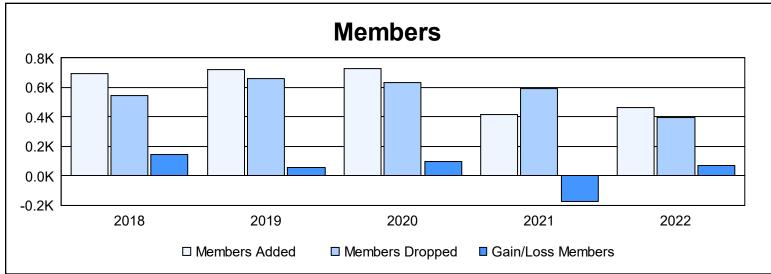
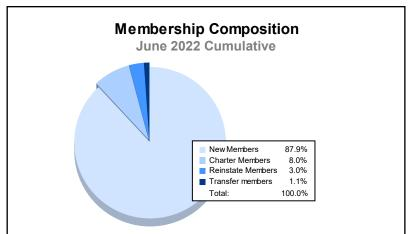
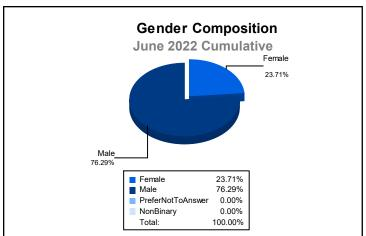
District 355 B1 As of June 2022 Cumulative

Year	New Clubs	Dropped Clubs	Gain/ Loss Clubs	New Members	Charter Members	Reinstate Members	Transfer Members	Total Member Added	Total Members Dropped	Gain/ Loss Members
2017-2018	2	1	1	599	58	32	5	694	548	146
2018-2019	4	1	3	546	141	29	4	720	661	59
2019-2020	2	1	1	633	68	20	10	731	632	99
2020-2021	0	1	-1	394	2	19	1	416	593	-177
2021-2022	1	0	1	408	37	14	5	464	394	70
Average	2	1	1	516	61	23	5	605	566	39









MBR0065 Page 2 of 2 6/8/2023 7:56:54AM